Learning Language Arts Through Literature

THE RED STUDENT ACTIVITY BOOK 3rd Edition

By

Debbie Strayer

and

Susan Simpson



The Learning Language Arts Through Literature series:

The Blue Book - 1st Grade Skills

The Red Book - 2nd Grade Skills

The Yellow Book - 3rd Grade Skills

The Orange Book - 4th Grade Skills

The Purple Book - 5th Grade Skills

The Tan Book - 6th Grade Skills

The Green Book - 7th Grade Skills

The Gray Book - 8th Grade Skills

The Gold Book - World Literature - High School Skills

The Gold Book - American Literature - High School Skills

The Gold Book - British Literature - High School Skills

Our thanks to Debbie Ward for her work on the 3rd edition of this book. 🗷

Scripture taken from the NEW AMERICAN STANDARD BIBLE® ©Copyright The Lockman Foundation 1960,1962,1963,1968,1971,1972,1973,1975,1977 Used by permission.

Copyright ©1998 by: Common Sense Press of Melbourne LLC 3121 Skyway Circle, Suite A Melbourne, FL 32934 www.commonsensepress.com

All rights reserved. No part of this book may be reproduced in any form without written permission from Common Sense Press.

Cover Design: Kate White, 2017 Cover art: Fresh Stock/Bigstock.com

Printed in the United States of America.

Rev 11/2017 Printed 12/2017

ISBN 978-1-929683-52-9

Message to the Student

Welcome to Learning Language Arts Through Literature! This is The Red Student Activity Book where you will record your answers to the questions in The Red Teacher Book.

You will enjoy learning language arts as you read good books and practice your writing skills in fun and creative ways. Remember, any skill seems difficult at first, but as you complete each day's work, you will get better and better.

Enjoy yourself this year while Learning Language Arts Through Literature.



This Red Student Activity Book is a companion to The Red Teacher Book from the Learning Language Arts Through Literature series. Not intended to be used independently, the complete information, material, and answer keys you need to teach are found in The Red Teacher Book, also sold by Common Sense Press. Look for these and other Common Sense Press products at book stores or online at www.commonsensepress.com

Read the words in the Phonics Word Box.

Phonics Word Box

four pour court source

Phonics Fact Review

ou says /ow/ as in *out*; andou says /o/ as in *court*

- e. How Do You Spell That Word?
- **Day 3** a. Review the story, "Tales About Tails."
 - b. Look at the title of our story: Tales About Tails

Grammar Guide Review

A **homonym** is a word that often has the same sound, but has a different meaning and usually a different spelling.

- c. Write the correct words in the blanks to complete the sentences.
 - 1) I have _____ dimes in my pocket. (two, too, to)
 - 2) I woke up _____ late. (*two*, *too*, *to*)
 - 3) Please come _____ my house. (two, too, to)
 - 4) The pig has a curly ______. (tale, tail)
 - 5) Dad will tell us a funny ______. (tale, tail)
- d. Read the sentence.

Context Word

once

I rode the bike *once* around the block.

e. Syllable Sense

Divide the following words by syllable.

began along behind over

f. Read this sentence.

Otter ran across the field into the river.

Circle the word that has ie in the middle of the word.



Phonics Fact

ie usually says /ē/ as in field

Phonics Word Box

Read the words in the Phonics Word Box.

	_	Homes	Woru .	DUA	
	piece thief	believe	chief	cookie	carried
1) The wo	ord		rhyme	es with _	
2) We bal	xed a big				today.
3) I would	d like a				of pie.
4) Do you	1			that	story?
. Spelling W	ords Puzzle				
Write the s	pelling word that	matches t	he clue	and fits in	the space.
1. rhymes	s with <i>life</i>				
2. a homo	onym for <i>not</i>				
3. rhymes	s with <i>kit</i>				
4. a homo	onym for <i>no</i>		,	,	1

h. Handwriting page 215.

Day 4 a. Review the Word List below for "Tales About Tails."

course shoulder carried caught once climb began behind over along

b. Read these sentences.

Beaver caught some fish. He taught Otter how to cook it. Beaver cooked it in sauce.

Circle the word *sauce*.



Phonics Fact

au says /aw/ as in sauce

c. Fill in the blank with the correct word from the Phonics Word Box.

Phonics Word Boxcause pause faultsauce haul maul


- 1) We need to _____ that wood to the pile.
- 2) I'm sorry. This was my _____.
- 3) Mom makes the best cheese _____
- 4) A sharp pin may _____ pain.
- d. Using the sentence in 4b, circle the word caught.



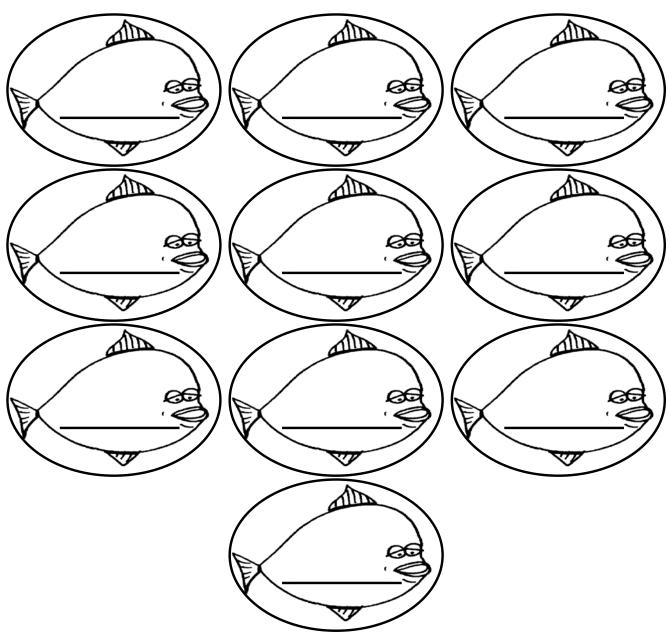
Phonics Fact

augh says /aw/ as in taught; gh is silent

Day 3 h. and Day 4 g.



Day 2 b.



Day 2 c.

where	every	where
no	some	any
where	where	

e. Fill in the blanks with the correct word from the Phonics Word Box.

Phonics Word Boxnaughtytaughtcaughtdaughter

- 1) I _____ the ball.
- 2) My teacher _____ me how to read.
- 3) Mary is her _____
- f. How Do You Spell That Word?
- g. Handwriting page 215.
- Day 5 a. Read "Tales About Tails" to your teacher.
 - b. Read these sentences.

Muskrat has a long, thin tail. Beaver has a short, flat tail.

Underline the words that describe Muskrat's tail. Underline the words that describe Beaver's tail. Circle the commas.

Grammar Guide Review

When two or more describing words come before the noun, use commas (,) to separate those describing words.

Add commas to these sentences.

- 1) Beaver chewed on the big thick branch.
- 2) Muskrat lay on the old rotten log.
- 3) Otter swam in the clean cool water.
- c. Read this sentence.

See Muskrat climb out of the water.

Circle the word *climb*. Cross out the silent letter.



Phonics Fact

Some words end with a silent **b** as in *climb*.

Read the words in the Phonics Word Box. Choose a word to complete these sentences.

Phonics Word Boxclimblambcombtomblimbbombdumb

- 1) I have to ______ my hair.
 2) Don likes to _____ trees.
 3) He has a swing on the _____ of that tree.
 4) The _____ has white fur.
- d. Spelling test

Day 1	a. Read the story "Five Times Ten."
	b. Talk to your teacher about the stor



c. Read this sentence.

"Today is Turtle's birthday," Duck said.

Write the possessive form using an apostrophe and s ('s). Ex: the house belonging to Muskrat - Muskrat's house

- 1) the rock belonging to Turtle_____
- 2) the secret belonging to Duck
- 3) the hat belonging to Beaver

d.

Phonics Fact Review

ou says /ow/ as in out; and
ou says /o/ as in court

Read the words in the Phonics Word Box. Choose a word to complete these sentences.

Phonics Word Box

pour court four shoulder


- 1) Two plus two is ______.
- 2) Mom will _____ the milk.
- 3) The judge is in _____
- 4) Grandma put a blanket on her

e. Copy the spelling words.

four piece ______
pour sauce _____

f. This is a picture of Turtle's birthday cake. Draw five rows, with ten candles in each row.

Turtle is ______ years old today.



Day 2 a. Review the story, "Five Times Ten."

- b. Find page 227 and cut out the pictures. Put the pictures in the order in which they happened. Glue them on a sheet of paper. Write a sentence for each picture.
- c. Make three compound words using these words.

fish birth after day noon cat

d.

Phonics Fact Review

ou says /ow/ as in out



Phonics Fact

ou says /ŭ/ as in young

Read the words in the Phonics Word Box. Choose a word from the Phonics Word Box, to complete these sentences.

Phonics Word Box		
house	young	country
touch	double	trouble
sound	cloud	mouse

1) There was a loud	just now.
---------------------	-----------

- 2) My aunt has a farm in the _____.
- 3) The sky has a big fluffy ______ in it today.
- 4) Do not _____ the stove. It is hot.
- 5) There is a cute little ______ in our _____
- 6) The kittens are still too ______ to leave their mother.
- e. How Do You Spell That Word?

Day 3 a. Review the story, "Five Times Ten."

- b. Circle the doing word in each sentence.
 - 1) Turtle stretched in the sun.
 - 2) Duck shook her wings.
 - 3) Muskrat swam in the pond.
- c. Read this sentence.

Context Word
gone

I went outside to find my cat, but he was gone.

d. Syllable Sense

Divide the following words into syllables.

secret indeed figure never

e. Spelling Words Puzzle

Put a letter in each space to complete the sentence using the code.

				Co	de				
a	c	e	f	i	o	p	r	S	u
1	2	3	4	5	6	7	8	9	10

- f. Handwriting page 226.
- **Day 4** a. Read the Word List below for "Five Times Ten."

young gone secret indeed figure never myself afternoon

b.

Grammar Guide Review

A **sentence** has two parts: a subject and a predicate. The **subject** tells who or what the sentence is about. The **predicate** tells something about the subject.

Underline the subject once and double underline the predicate.

- 1) Turtle stretched in the sun.
- 2) Duck shook her wings.
- 3) Muskrat swam in the pond.

- c. Read the book Little Island.
- d. Talk to your teacher about the story.
- e. How Do You Spell That Word?
- f. Handwriting page 226.



- **Day 5** a. Read "Five Times Ten" to your teacher.
 - b. Read this sentence.

One day, Muskrat was fixing the door on his house.

Grammar Guide Review

A **noun** names a person, place, or thing.

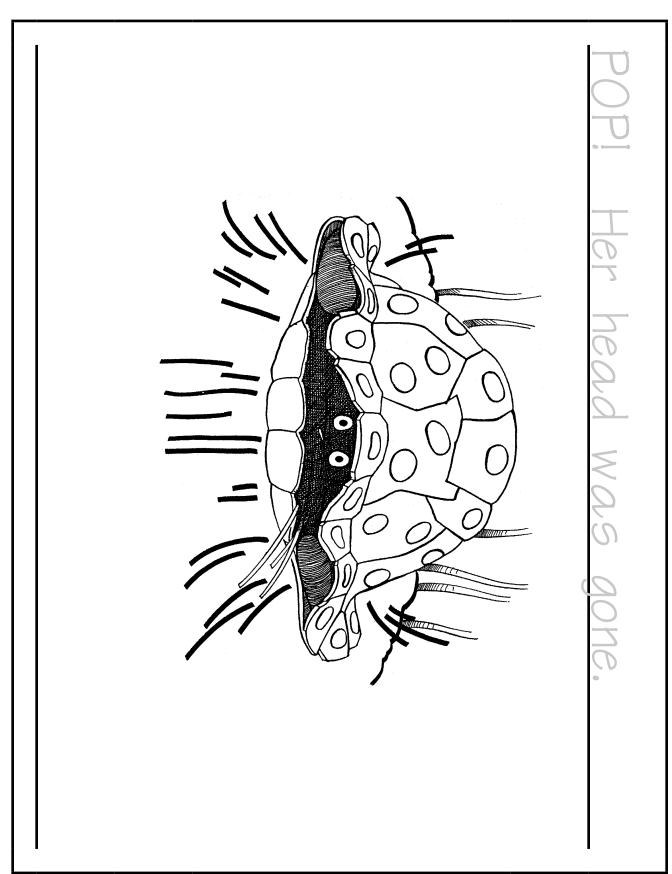
A proper noun names a particular person, place, or thing.

Circle all the nouns in the sentence.


Write all the proper nouns in the story, "Five Times Ten."

- c. Discussion with teacher. Draw a picture of the island in the space provided on page 227, **5c**.
- d. Spelling test

Day 3 f. and Day 4 f.



Day 2 b.



5. c.

Day 1 a. Read the story "Muskrat's Fishing Hat."

- b. Talk to your teacher about the story.
- c. Read this passage.



"What a day for fishing!" Muskrat said. He put on his fishing pants. He picked up his fishing box. He reached in the closet for his green fishing hat. But the hat was not there.

Circle the quotation marks (" ").

Grammar Guide

Quotation marks (" ") tell us the actual words spoken.

Act it Out

d. Read this passage.

"I cannot go fishing without my hat," Muskrat said. He looked under the bed. He looked behind the door. But the hat was not there.

Circle the quotation marks in the passage above. Act it out.

e. Read the words in the Phonics Word Box.

Phonics	Word Box
country	touch
young	trouble

Phonics Fact Review			
ou says /ow/ as in out			
ou says /ō/ as in <i>court</i>			
ou says /ŭ/ as in <i>voung</i>			

Look at the picture, read each sentence and put an X next to the sentence that best describes the picture.

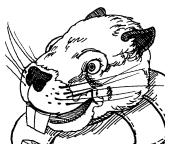


1) The young lady sat down.				
2) May I touch the bushes in your yard?				
3) My grandma lives in the country.				
4) He caused her some trouble.				
f. Copy the spelling words.				
shout	come			
touch	could			

Day 2 a. Review the story, "Muskrat's Fishing Hat."

b. Under each picture, list words that describe each character.





- c. Underline the actual words spoken.
 - 1) "Someone has taken my fishing hat!" Muskrat shouted.
 - 2) "Who would take your fishing hat?" Otter asked.
 - 3) Muskrat patted his head with his paw. "It must be Beaver," Muskrat said.
- d. How Do You Spell That Word?
- e. Read these sentences.

Muskrat had no joy because he could not find his fishing hat.

Duck pointed a wing at Beaver. She said, "You have taken

Muskrat's fishing hat."

Circle the word joy.



Phonics Fact

oy says /oi/ as in joy



Copy the words in the Phonics Word Box. Say the words aloud as you write them.

Phonics Word Box					
joy	toy	boy	Roy	Troy	

Circle the word *pointed*.



Phonics Fact

oi says /oi/ as in *point*


Copy the words in the Phonics Word Box. Say the words aloud as you write them.

Phonics Word Box						
point	boil	oil	coin	soil		

f. Word Search Puzzle

Find words that have the /oi/ sound and circle them. The words are found across or down in the puzzle.

Can you find all 9 words?



g. Write a letter to Muskrat telling him how damaging it is to accuse someone without proof of wrong-doing.

Day 3 a. Review the story "Muskrat's Fishing Hat."

b. Read this passage.

"Beaver seems like an honest fellow. I let him take care of my house when I was away last fall," Otter said. "I always trusted Beaver. But maybe I was wrong."

Grammar Guide Review

A **noun** names a person, place, or thing.

A **pronoun** is a word that takes place of a noun.

Read the same sentences without any pronouns.

"Beaver seems like an honest fellow. Otter let Beaver take care of Otter's house when Otter was away last fall," Otter said. "Otter always trusted Beaver. But maybe Otter was wrong."

c. Read this passage and circle the pronouns.

Muskrat shook his fur. "I know Beaver has my hat," he said.



d. Read the sentences.

Context Wordhonestclosetguess

- 1) Mary tells the truth. She is an *honest* person.
- 2) I keep my coat in the *closet*.
- 3) I don't know the answer, but I will guess it.
- e. Syllable Sense Divide these words into syllables.

under after opened taken going ducklings


f. Spelling Words Crossword Puzzle

Across

- 1) rhymes with would
- 2) opposite of whisper

Down

- 3) The stove is hot. Do not ___ it.
- 4) the opposite of *go*



g. Handwriting page 236.

Day 4 a. Read the Word List below for "Muskrat's Fishing Hat."

pointed honest closet guess ducklings going yourself

- b. Read the book *Billy and Blaze*. Talk to your teacher about the story.
- c. Cross out the letter(s) that the apostrophe replaces in the following contractions.

Ex: couldn't - could n\psi t

1) didn't - did not

- 3) he's he is *or* he has
- 2) haven't have not
- 4) she'll she will

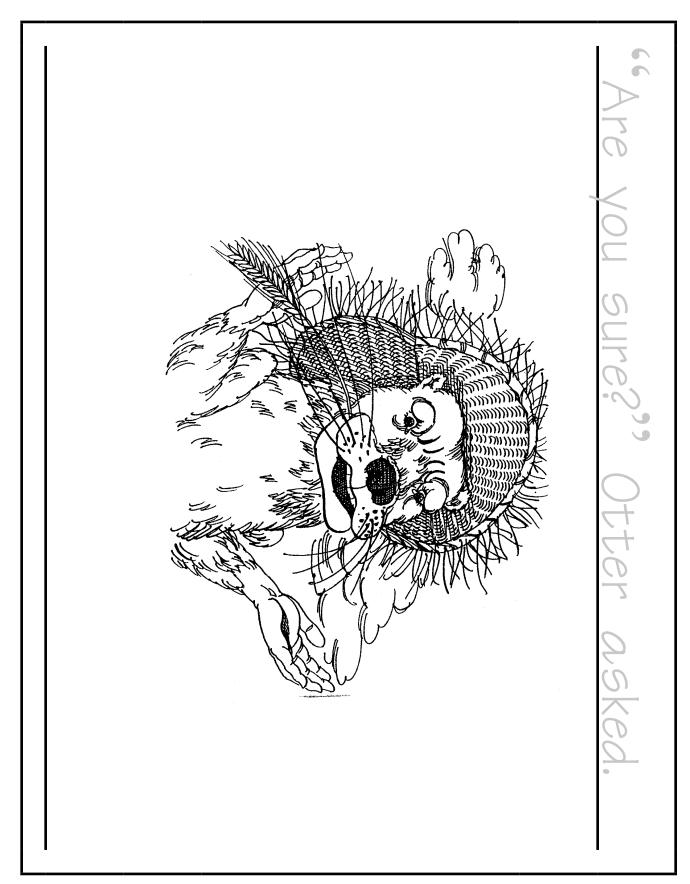
Write the words for these contractions.

Ex: they'll - they will


- 5) doesn't
- 6) isn't _____
- 7) you're _____
- 8) it's
- d. How Do You Spell That Word?
- e. Handwriting page 236.

	1.	Discussion with teacher.
Day 5	a.	Read the story "Muskrat's Fishing Hat."
	b.	Look at the title of our story: Muskrat's Fishing Hat. Circle the apostrophe s ('s).
		Write the possessive form for the following. Ex: the tail belonging to Beaver - Beaver's tail
		1) the fishing pants belonging to Muskrat
	_	
		2) the face belonging to Beaver
		3) the wings belonging to Duck
	c.	Look at page 46 of In, Out, and About Catfish Pond.
		What words describe Beaver's head?
	_	
		What words describe Muskrat's head?
	d.	Find page 237. Decorate and color the hats to match the characters' personalities.
	e.	Spelling test

Day 3 g. and Day 4 e.



Day 5 d.



Day 1	a.	Read	the story	"The	Pond	Monster.	"
-------	----	------	-----------	------	------	----------	---

- b. Talk to your teacher about the story.
- c. Tell your teacher an antonym for these words.

Grammar Guide Review

An **antonym** is a word of opposite meaning.

- 1) closed
- 2) out
- 3) near
- 4) over
- 5) loud
- d. Read the words in the Phonics Word Box. Choose a word to complete these sentences.

Phonics Word Box

boil coin boy toy

- 1) Mother will _____ the water.
- 2) I broke my ______.
- 3) I put a ______ in my piggy bank.
- 4) The little _____ played.
- e. Copy the spelling words.

toy soil coin

- f. Find page 241 and cut out the word cards for **1f**. Match the words with opposite meanings. Glue them on blank paper and illustrate three of them.
- **Day 2** a. Review the story "The Pond Monster."
 - b. Discussion with teacher.

c.

Grammar Guide

A **sentence** has two parts: a subject and a predicate. The **subject** tells who or what the sentence is about. The **predicate** tells something about the subject.

Underline the subject once and double underline the predicate.

- 1) The sun was halfway behind the willow trees.
- 2) The noise came from Turtle's shell.
- 3) Otter stopped hitting the water with his tail.
- d. How Do You Spell That Word?
- e. Read this passage.

"I'm sorry," said Turtle. The next day she put a sign on her rock.





Phonics Fact

kn says /n/ as in knee gn says /n/ as in sign

Read the words in the Phonics Word Box. Choose a word to complete these sentences.

Phonics Word Box sign gnaw gnat design

- 1) Her dress has a pretty _____ on it.
- 2) We will meet you at the stop _____.
- 3) There is a little _____ flying near me.
- 4) The king will _____ on the turkey leg.
- **Day 3** a. Review the story "The Pond Monster."
 - b. Read these sentences.

Turtle put a bag over her head. Turtle made an awful noise. The noise was very loud.

Day 1 f.

open	tall	black
good	slow	up
fast	close	down
short	young	heavy
night	bad	white
old	day	light

Lesson 21

Day 3 f.

every	every	where	day
every	every	one	thing

Grammar Guide

Use *a* before a word beginning with a consonant sound. Use an before a word beginning with a vowel sound.

Ex: a dog; an egg, an hour

	Write a or an	in each blank.		
	1)	apple	3)	ear
	2)	bag	4)	rock
c.	Read the sen	tences.		
Conto	ext Words	1) I can't eat a wh	ole pizza, but	I can eat half.
nalf	thought	2) I was unhappy a going to be bett	_	ne. I <i>thought</i> it was
d.	Syllable Sensonial Divide the fo	se ollowing words by syllab	oles.	
	afraid aga	ain disturb		
e.	Spelling Wor Write the spe	rds Puzzle elling word that matches	the clue and fits	s the space.
	1) We plan	t seeds in the		
	2) Jack is a	in	my class.	
	3) A dime i	is a	<u> </u>	

truck for his birthday.

half

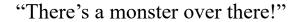
4) He got a

f. Handwriting page 245.

Doy 1	2	Review the	Word List	below for	"The Don	d Moneter"
Day 4	a.	Review the	word List	below for	The Pon	u Monster.

sign half thought afraid disturb again hardly

- b. Talk to your teacher about the book In, Out, and About Catfish Pond.
- c. Read this passage.



Find the contraction in this passage and copy it.



Write the words the contraction stands for and cross out

the letter(s) that the apostrophe replaces.


Write the words in the following contraction and cross out the letter(s) that the apostrophe replaces.

- 1) what's _____
- 2) here's _____
- 3) where's _____
- d. Find page 247. Cut out the pictures and choose a project.
- e. How Do You Spell That Word?
- f. Handwriting page 245.


Day 5 a. Read the story "The Pond Monster" to your teacher.


- b. Continue to work on the project you chose in **4d**.
- c. Prepare to present it to a group.
- d. Spelling test
- e. Today, complete Assessment 4.

Day 3 f. and **Day 4** f.



Day 4 d.





Assessment 4

1.	1. Add -ly to these words.	
	a. slow	
	b. glad	
	c. sad	
2.	2. The words <i>too</i> , <i>to</i> , and <i>two</i> are homonyms. Write the correct word.	
	a. I have cookies.	
	b. I will give one cookie my friend.	
	c. I ate many cookies.	
3.	3. The words <i>a</i> and <i>an</i> are words that tell us a naming word, or noun, is con <i>a</i> or <i>an</i> in the blanks.	ning. Write
	a butterfly	
	b horse	
	c octopus	
	d eel	
4.	4. A sentence has two parts: the subject, or who or what the sentence is about predicate, the part that tells something about the subject. Underline who sentence is about. Double underline the part that tells something about the	or what the
	a. Stacy and Kelly laughed.	
	b. Stacy rolled on the grass.	
	c. Kelly jumped over the fence.	
5.	5. Add -ed to these words.	
	a. hope	
	b. like	
	c. save	

6.	Add -ing to 1	hese words.
	a. skip	
	b. sit	
	c. put	
	d. eat	
	e. sing	

7. Quotation marks tell us that someone is speaking. Underline the words that are spoken.

Jamie said, "I will come today."